Chap. 6 Proportional Counters

Consider the drift motion of an ion in a simple ion chamber. The ions will have a thermal velocity plus a component along the field lines. Then after traveling for a mean-free-path they will undergo a collision that will randomize their velocity and they start over. What if the energy gain in one step is greater than the FIP of the buffer gas?

$$\Delta E \sim q_e \ \varepsilon \ \Delta x \ where \ \Delta x \sim \lambda_{MFP} \rightarrow q_e \ \varepsilon \sim \frac{\Delta E}{\lambda_{MFP}}$$

$$\lambda_{MFP} = \frac{1}{\sqrt{2} \ \pi d^2 \rho_n} \quad \text{(for molecules)}$$

$$\lambda_{MFP}(air) = 6.6 \ mm/Pa \ or \ 6x10^{-8} \ mat \ latm$$

$$q_e \ \varepsilon \sim \frac{FIP}{6x10^{-8} \ m} \sim 200 \ MV/m$$
This value is too large for a nominal detector and so no multiplication of/by

11 molecular ions.

However, MV/m = keV/mm is achievable. Recall that the electrons will have much longer mean-free paths – electrons can be multiplied or "avalanched".

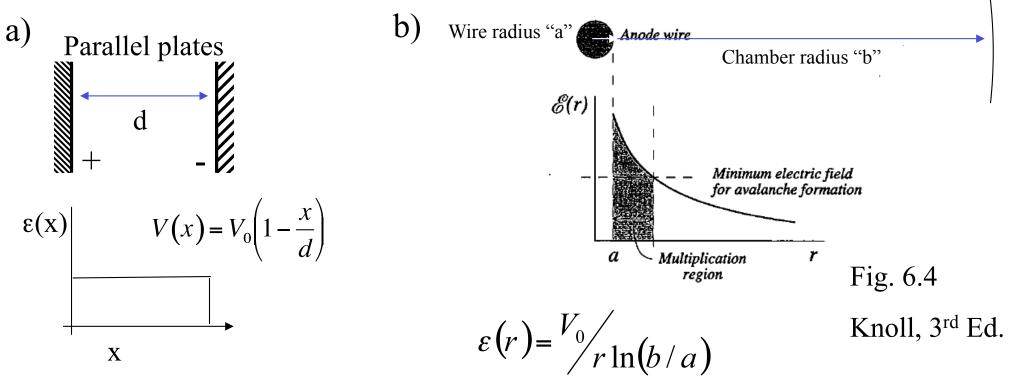
Proportional 10° counter 1000 500 Anode Voltage

Similar to qualitative Fig. 6.2 Knoll, 3rd Ed.

Proportional Counters – Multiplication on Wires



Proportional counters are gas filled and generally use wire anodes (recent devices use thin lines on printed circuit boards).



Typical Case: wire radius, $a = 80 \ \mu m @ 2 \ kV$ & chamber radius 2cm

Proportional Counters – Townsend Avalanche

Start with one electron, each generation follows in proportion to give a distribution governed by the mean-free-path (w/ binary collisions).

Uniform field produces exponential growth, $\alpha(E) = \alpha(r) = cons't$:

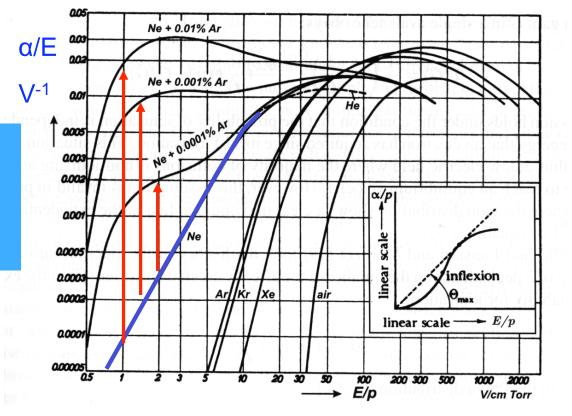
$$\frac{dn^{-}}{dr} = +\alpha(r)n^{-} \rightarrow n^{-}(r) = n_{0}^{-}e^{\alpha r} \iff M = \frac{n^{-}(r)}{n_{0}^{-}}$$

Non-uniform field requires a transformation $\alpha(E)$ to $\alpha(r)$ using dr/dE:

$$\int \frac{dn^{-}}{n^{-}} = \int \alpha \left(E \right) \frac{dr}{dE} dE$$

Townsend coefficients, α , depend on cross sections (mean free paths) and on "w" – thus depend on gas and are strong functions of E.

Additional mechanism of Penning ionization: Ne* + Ar \rightarrow Ne + Ar⁺ + e⁻ FIP (Ar) = 15.7 < E₁ (Ne) = 16.6 FIP (Ne) = 21.5 eV



Proportional Counters – "M"

MICHIGAN STATE UNIVERSITY

The general form for the multiplication factor, M, can be derived from simple arguments:

$$\int \frac{dn^{-}}{n^{-}} = \int \alpha \left(E \right) \frac{dr}{dE} dE$$

For a cylindrical detector:

$$E(r) \propto 1/r \rightarrow r \propto 1/E(r)$$

$$\ln M \propto \int_{r-anode} \alpha(E) \left(\frac{1}{E^2}\right) dE$$
if $\alpha(E) \propto E$ [e.g. Ne+0.01Ar] then $\ln M \propto \ln E$

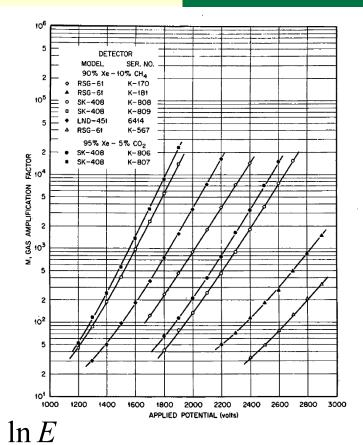


Fig. 6.10 Knoll, 3rd Ed.

$$\ln M = \frac{V}{\ln(b/a)} \frac{\ln 2}{\Delta V_{\lambda}} \left[\ln\left(\frac{V}{p a \ln(b/a)}\right) - \ln K \right] \quad Eq. \, 6.8 \text{ in text}$$

Diethorn's equation with two parameters

that depend on the gas. ΔV is the voltage drop in one MFP, K is the critical E/p for multiplication \odot DJMorrissey, 2009

Proportional Counters – Resolution

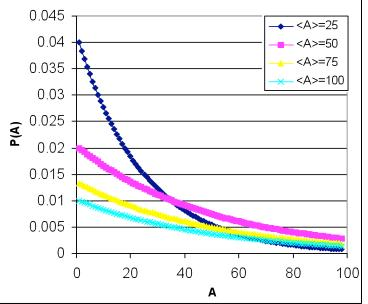
If the electrons don't have a history (reset at each mean-free path) then each ionization event is independent. The probability of such independent events follows the Flury Distribution of A with average \overline{A} :

$$P_{Flury}(A) = \frac{\left(1 - \frac{1}{\overline{A}}\right)^{A-1}}{\overline{A}} \quad \Rightarrow \quad P_{Flury}(A) \approx e^{-\frac{A}{\overline{A}}} / A \qquad \sigma_A^2 = \overline{A}^2$$

The resolution of the total charge, Q, will have two contributions: variation of the primary charge production and the multiplication

$$Q = N_{IP}q_e M$$

$$\left(\frac{\sigma_Q}{Q}\right)^2 = \left(\frac{\sigma_N}{N_{IP}}\right)^2 + \left(\frac{\sigma_{qe}}{q_e}\right)^2 + \left(\frac{\sigma_M}{M}\right)^2 \quad but \quad \sigma_N^2 = F N_{IP}$$



The text argues that $(\sigma_A / A)^2$ is < 1 ... perhaps $\frac{1}{2}$.

Proportional Counters – some difficulties

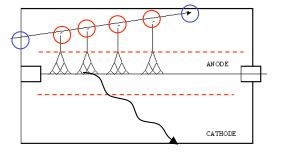
MICHIGAN STATE

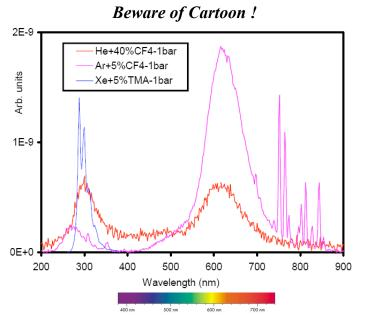
Approximately $\frac{1}{2}$ of the charge is created ~ λ_{MFP} from the anode. The motion of the cations *away* from the anode induces the signal.

Fast rising signal; HV is shielded, slow cations have a long way to move to be neutralized on cathode. [use grids]

Multiplication process produces much more radiation damage to filling gas than primary ionization – no problem for noble gases (see below) but can damage anode itself.

<u>Gas mixtures</u>? The number of atoms in excited states will grow in proportion to the multiplication. The excited states tend to decay by photon emission rather than by Penning ionization – the photons are often UV and strike the cathode (wall). Being metal, the cathode will tend to emit a photoelectron ... similarly the collision of an atomic ion with the cathode during the neutralization can release an electron.

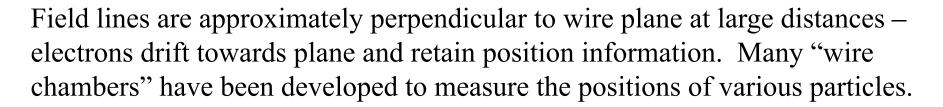


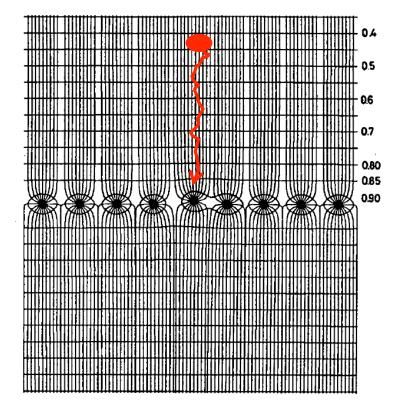


T.L. van Vuure, Ph.D, TU-Delft, 2004

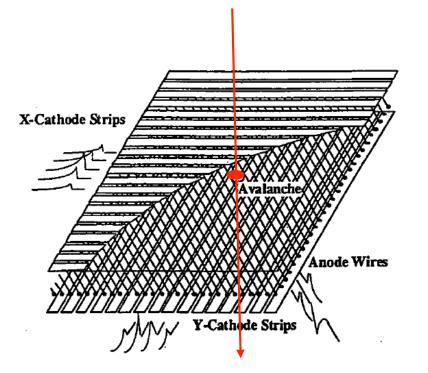
"Quench gas": Mix in a small amount of a small molecule – molecules have vibrational modes that can absorb energy and they tend not to radiate UV photons (IR more likely). Also these molecules will tend to collect the charge due to charge-exchange reactions and are less likely to emit electrons from the cathode on neutralization. However, these molecules tend to get damaged – flow gas. Most used mixture: "P-10" 90% Ar 10% methane

Proportional Counters – Multiwires & Position





Figs. 6.19 & 20 Knoll, 3rd Ed.

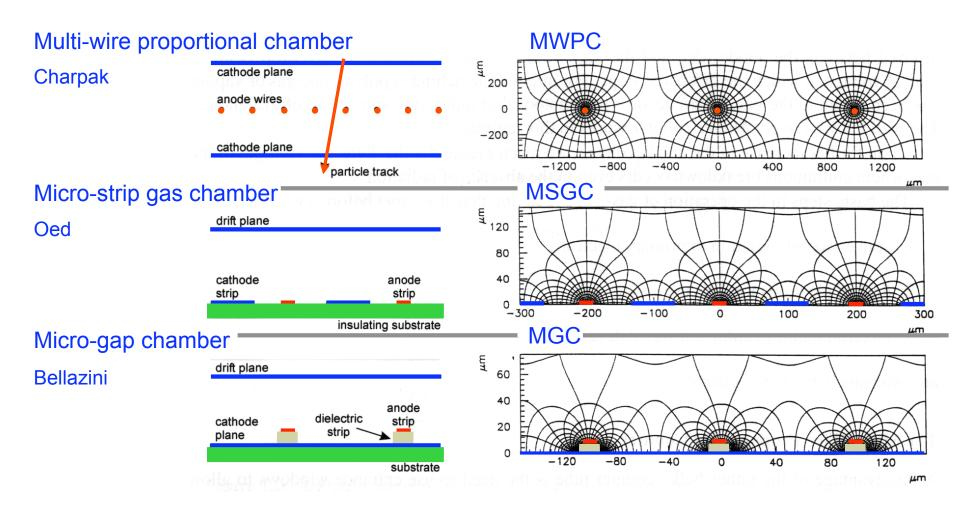


Read primary signal on wires, induced signals on cathode strips top and bottom – calculate 2D position.

Proportional Counters – Wires → Stripes

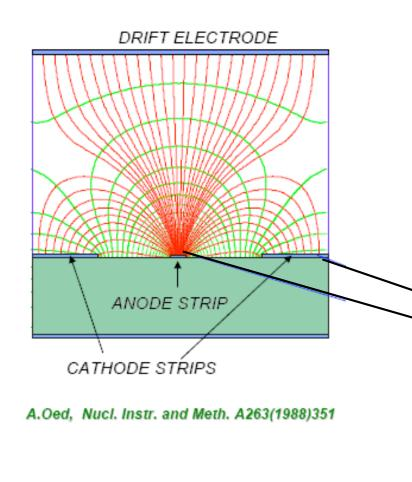


More sensitive detectors require more amplification – smaller "wires." Tiny anodes can be made by photoetching techniques but they must be supported on substrates (thick materials). Importantly the distance to the cathode traveled by the slow cations can be reduced enormously.



Proportional Counters – Wires → Stripes, Nope! MICHICAN ST

Thin metal strips on insulating support, generally resistive glass have a very high rate capability due to high fields and short distance of travel for the cations.

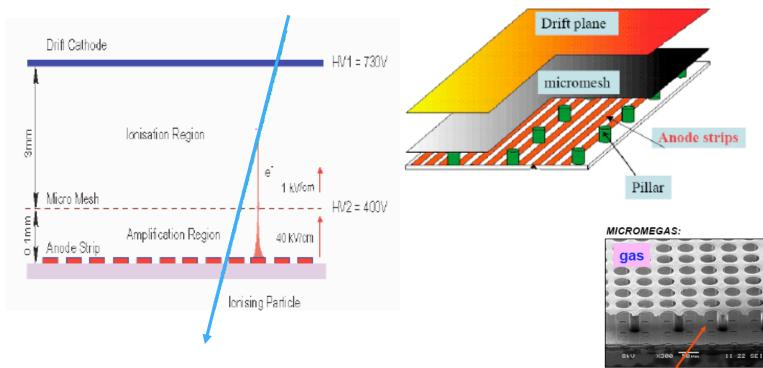


However, strips are permanently damaged by sparks or other discharges which kills the detector.

Proportional Counters – Micro Frisch Grid

MICHIGAN STATE

MicroMeGas detectors are made on a tiny scale with micro fabrication techniques. These devices have high spatial resolution but may be gain limited because they are only one-stage by definition. Also they can be integrated with electronics, but they are generally small.



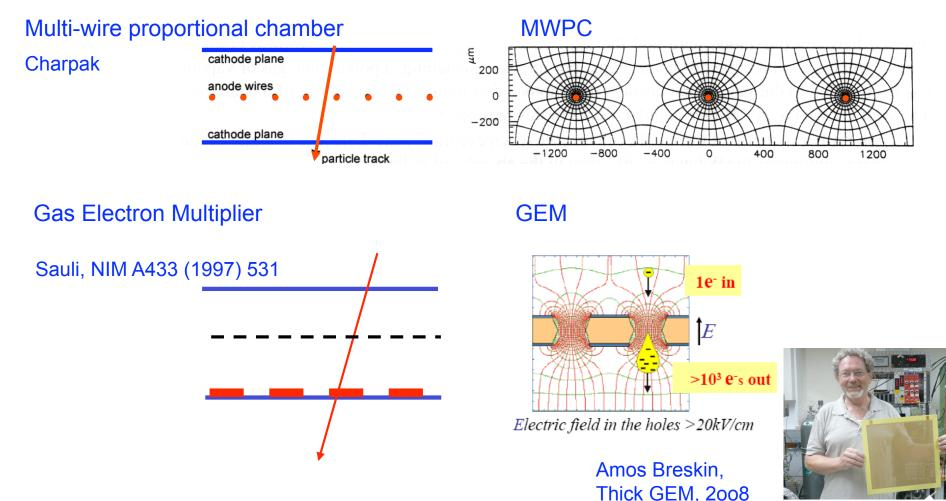
Y. Giomataris, et al. NIM A376 (1996) 239

 $14x14\ mm^2$, 256x256 pixels, 55x55 μm^2 H. Van der Graaf, IEEE-NSS workshop, 2007

Proportional Counters – Wires → Holes



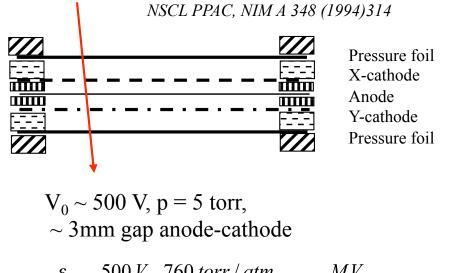
Get rid of the wires and use holes in an insulator... Gas Electron Multiplier (GEM). Typically a plastic foil, Kapton 50 μ m, metal plated on both sides with small holes ~50 μ m diameter. This creates a very high electric field 'in' the holes, perhaps 20kV/cm depending on the details. They can be stacked to get high gain.

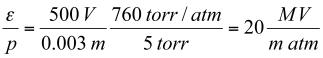


Proportional Counters – PPAC

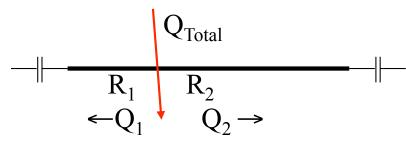
MICHIGAN STATE

Transmission detectors in the path of the beam should be highly uniform. Opinion: The MWPC devices are not suitable for radioactive ion beams ... parallel-plate avalanche counters





Resistive charge division





Chap. 7 Geiger-Mueller Counters

Increase field in Proportional counter so that the avalanche spreads along the entire length of the wire ... this will produce the largest signal but a sheath of

cations will terminate the applied field. Rutherford & Geiger, 1908

Recombination at the wall leads to "after pulse"

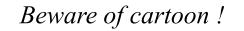
 $\text{He}^+ + \text{e}^- \text{(wall)} \rightarrow \text{He}^* \rightarrow \text{He} + \text{hv} (\text{UV})$

 $He^+ + M \rightarrow He + M^+$

$$M^{+} + e^{-} (wall) \rightarrow M^{*} \rightarrow M + hv (IR)$$

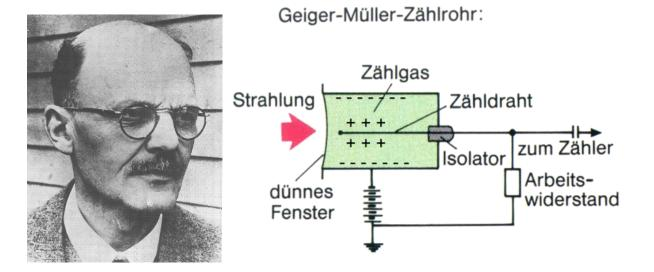
GM tubes are sealed ... "M" gets burned up.

UV photon Anode wire UV photon UV photon Individual avalanches



Cathode

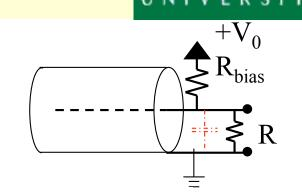
Hans Geiger (1882-1945) was a German physicist who introduced the first reliable detector for alpha particles and other ionizing radiation. His basic design is still used, although more advanced detectors also exist. His first particle counter was used in experiments that identified alpha particles as being the same as the nucleus of a Helium atom. He accepted his first teaching position in 1925 at the University of Kiel, where he worked with Walther Müller to improve the sensitivity and performance of his particle counter.



Geiger-Mueller Counter Example

Typical device: 1 atm P-10 gas (90%Ar, 10%CH₄) Anode: $r_a \sim 30 \mu m$; Cathode $r_b \sim 1 cm$; 10 cm long

M~10⁶ gives $V_R \sim 1 \text{ V} - \text{Estimate } V_0$, τ , C & R



MICHIGAN S